KitchenAid[®] Side by Side Built-In Refrigeration

Product Presentation



KitchenAid® Built-In Refrigeration Goals



Recall

RECALL consumer Insights around

Built-In Refrigeration

Speak

SPEAK to the Fit System Limited Guarantee and Warranty

Ask

Examine customer needs by ASKING about size, timing, and aesthetic preferences

Demonstrate

DEMONSTRATE how to show updated aesthetics including LED lighting, platinum interior, shelving and prep zones



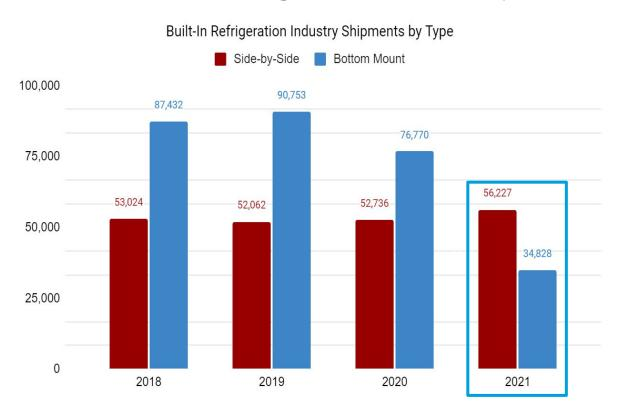


• Industry Insights

- KitchenAid® Side-by-Side Built-In
 Refrigeration Lineup
- Competitive Landscape
- Resources

Total Built-In Refrigeration Industry



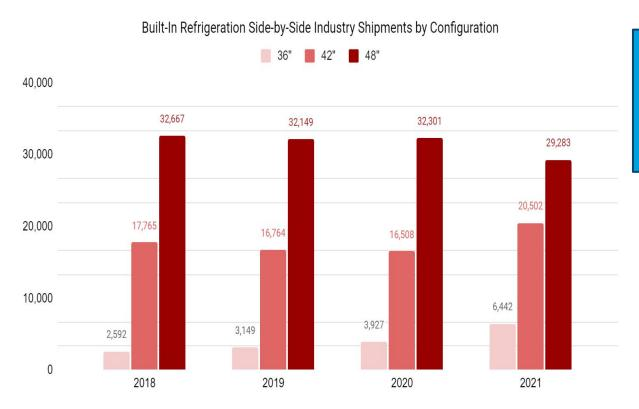


62% of the BIR industry was Side-by-Side configuration

More than half of BIR's sold in 2021 were side-by-side configurations

Total Built-In Refrigeration Industry Side-by-Side



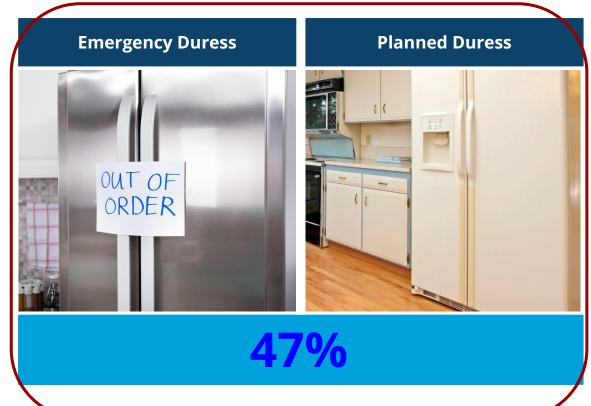


48-inch wide models outsell both 42-inch and 36-inch wide units.

48" side-by-side configuration continues to have strong demand in market

Built-in Refrigerator Shopping Purchase Triggers







Built-In Refrigerator: How To Guide Each Consumer





Emergency Duress

FOCUS: Built-In Refrigerator only

Planned Duress

FOCUS: BIR + other appliances (potentially)

Non-Duress

FOCUS: Suite

Perceived Benefits/Barriers of Built-in Refrigeration Categorian Categorian Perceived Benefits/Barriers of Built-in Refrigeration Perceived Benefits/Barriers of Benefits/Barriers of Benefits/Barriers of Benefits/Barriers of Benef



PERCEIVED BENEFITS

- Best quality
- ✓ Durable / long lasting
- Clean, streamlined look
- Bigger capacity with less depth (more accessible)
- Superior food preservation



PERCEIVED BARRIERS

- Expensive
- Requires professional installation
- Harder to maintain and replace (cannot service on own easily)
- Lack of options/differentiation between models

"It's the epitome of high-end. The styling is super nice. You can't go any higher than that unless you have a commercial walk-in fridge." - Alice, Intender

Why does this particular shopper have a large **Whirlpool** need to see this product in person?

"It also helps to visit in-store showrooms to truly get a look and feel of the appliances. There's a lot of nuance to pay attention to, for example colors, that might not come through via online photos and trying to imagine what such an appliance would look like in your own home (how the sunlight hits)." – Kyle, Intender



LOOK at overall aesthetic **SEE** the interiors (lighting, organization)

FEEL the high-end quality **COMPARE** brands head to head





- Industry Insights
- KitchenAid® Side-by-Side Built-In
 Refrigeration Lineup
- Competitive Landscape
- Resources

KitchenAid® Built-In Side-by-Side From / To











Updated Exterior Dispenser (Touch Controls), Platinum Colored Interior & Culinary Aids for Additional Organization

KitchenAid Built-In SxS From To











| From | Model | KBSN602E - 42" PA, SS, BS | KBSN608E - 48" PA, SS, BS | KBSD606E - 36" SS | KBSD602/12E - 42" SS, PS | KBSD608/18E SS, PS, BS |
|------|----------|------------------------------|-------------------------------|----------------------|-----------------------------|--------------------------------|
| | Мар | \$8,699 / \$9,699 / \$9,899 | \$9,899 / \$10,899 / \$11,099 | \$10,199 | \$10,499 / \$10,699 | \$11,699 / \$11,899 / \$12,099 |
| | Capacity | 25.5 cu.ft. | 30 cu.ft. | 21 cu.ft. | 25 cu.ft. | 29.5 cu.ft. |
| | Interior | White Interior | White Interior | White Interior | White Interior | White Interior |











| | Model | KBSN702M - 42" PA, PS, BS | KBSN708M - 48" PA, PS, BS | KBSD706M - 36" PS | KBSD702M - 42" SS, PS | KBSD708M SS, PS, BS | |
|--|-------|------------------------------|--|--|--|--|--|
| | | Мар | \$9,199 / \$10,199 / \$10,399 | \$10,399 / \$11,399 / \$11,699 | \$10,699 | \$10,999 / \$11,199 | \$12,199 / \$12,499 / \$12,699 |
| | То | Capacity | 25.5 cu.ft. | 30 cu.ft. | 20.8 cu.ft | 25.1 cu.ft. | 29.4 cu.ft. |
| | | Interior | Platinum Interior, Under Shelf Prep Zone, Premium Pullout Tray |

Exterior Ice and Water Dispenser Enhancements Whirlipool





New: Updated Aesthetic & Measured Water Fill



Side-by-Side Interior Refresh





Adjustable, Spill Resistant Glass Shelves

LED Lighting



Easy Access Bin

Under-Shelf Prop Zones

Sliding Storage Tray

FreshChill™ Temperature Controlled Drawer

Refresh will bring new enhanced interior aesthetics and culinary features

KitchenAid® BIR SxS Model Lineup























| Model | KBSN702M 42" | KBSN708M 48" | KBSD706M 36" | KBSD702M 42" | KBSD708M 48" |
|------------------------------|--|--|--|--|--|
| Finish | PA, PS, BS | PA, PS, BS | PS | SS, PS | SS, PS, BS |
| Capacity | 25.5 cu.ft. | 30 cu.ft. | 20.8 cu.ft | 25.1 cu.ft. | 29.4 cu.ft. |
| Dispenser Ice & Water | Interior Ice Maker Only | Interior Ice Maker Only | Exterior Ice & Water w/ Measure Fill | Exterior Ice & Water w/ Measure Fill | Exterior Ice & Water w/ Measure Fill |
| Ice Maker | Yes | Yes | Yes | Yes | Yes |
| Interior Color | Platinum Colored Interior | Platinum Colored Interior | Platinum Colored Interior | Platinum Colored Interior | Platinum Colored Interior |
| Lighting | LED | LED Spot Lighting | LED Spot Lighting | LED Spot Lighting | LED Spot Lighting |
| Energy Star | No | No | No | Energy Star Qualified | Energy Star Qualified |
| Wifi | No | No | No | No | No |
| Dimensions/ Flush Install | Non Flush Fit System Limited Guarantee 83 % x 41 ¼ x 27 _{11/16} | Non Flush Fit System Limited Guarantee 83 % x 47 ¼ x 2711/16 | Non Flush Fit System Limited Guarantee 83 % x 35 ¼ x 2711/16 | Non Flush Fit System Limited Guarantee 83 % x 41 ¼ x 2711/16 | Non Flush Fit System Limited Guarantee 83 % x 47 ¼ x 2711/16 |
| Culinary Aids | Wood Like Pull Out Tray - One 9x13 Sheet Pan - One 9x13 Cake Pan | - Wood Like Pull Out Tray - One 9x13 Sheet Pan - One 9x13 Cake Pan | - Wood Like Pull Out Tray - Two 9x9 Loaf Pans - One 9x9 Cake Pan | - Wood Like Pull Out Tray - One 9x13 Sheet Pan - One 9x13 Cake Pan | - Wood Like Pull Out Tray - One 9x13 Sheet Pan - One 9x13 Cake Pan |
| Other Features | - Max Cool / Max Freeze - Adjustable Shelves - Sabbath Mode - ADA Compliant* | - Max Cool / Max Freeze - Adjustable Shelves - Sabbath Mode - ADA Compliant* | - Max Cool / Max Freeze - Adjustable Shelves - Sabbath Mode | - Max Cool / Max Freeze - Adjustable Shelves - Sabbath Mode | - Max Cool / Max Freeze - Adjustable Shelves - Sabbath Mode |

^{*}Only when not connected to water line

KitchenAid® Built-In SxS Plan-To-Sell

OTS: Q3 2022









| Model | KBSN708M 48" | KBSD702M 42" | KBSD708M 48" |
|------------------------------|---|--|--|
| Finish | PS | PS | SS, PS |
| Capacity | 30 cu.ft. | 25.1 cu.ft. | 29.4 cu.ft. |
| Dispenser Ice & Water | Interior Ice Maker Only | Exterior Ice & Water w/ Measure Fill | Exterior Ice & Water w/ Measure Fill |
| Ice Maker | Yes | Yes | Yes |
| Interior Color | Platinum Colored Interior | Platinum Colored Interior | Platinum Colored Interior |
| Lighting | LED | LED | LED |
| Energy Star | No | Energy Star Qualified | Energy Star Qualified |
| Wifi | No | No | No |
| Dimensions/ Flush Install | Non Flush Fit System Limited Guarantee 83 % x 47 ¼ x 27 _{11/16} | Non Flush Fit System Limited Guarantee 83 % x 41 % x 2711/16 | Non Flush Fit System Limited Guarantee 83 % x 47 ¼ x 27 _{11/16} |
| Culinary Aids | - Wood Like Pull Out Tray - One 9x13 Sheet Pan - One 9x13 Cake Pan | - Wood Like Pull Out Tray - One 9x13 Sheet Pan - One 9x13 Cake Pan | - Wood Like Pull Out Tray - One 9x13 Sheet Pan - One 9x13 Cake Pan |
| Other Features | - Max Cool / Max Freeze - Adjustable Shelves - Sabbath Mode - ADA Compliant* | - Max Cool / Max Freeze - Adjustable Shelves - Sabbath Mode | - Max Cool / Max Freeze - Adjustable Shelves - Sabbath Mode |

^{*}Only when not connected to water line

KitchenAid® Built-In SxS Plan-To-Sell OTS: Q2 2023





| Model | KBSD706M 36" | | |
|------------------------------|--|--|--|
| Finish | PS | | |
| Capacity | 20.8 cu.ft | | |
| Dispenser Ice & Water | Exterior Ice & Water w/ Measure Fill | | |
| Ice Maker | Yes | | |
| Interior Color | Platinum Colored Interior | | |
| Lighting | LED | | |
| Energy Star | No | | |
| Wifi | No | | |
| Dimensions/ Flush Install | Non Flush Fit System Limited Guarantee 83 % x 35 ¼ x 2711/16 | | |
| Culinary Aids | - Wood Like Pull Out Tray - Two 9x9 Loaf Pans - One 9x9 Cake Pan | | |
| Other Features | - Max Cool / Max Freeze - Adjustable Shelves - Sabbath Mode | | |

KitchenAid® Built-In SxS Plan-To-Sell

OTS: 2024













| Model | KBSN702M 42" | KBSN708M 48" | KBSD702M 42" | KBSD708M 48" |
|------------------------------|---|---|--|--|
| Finish | PA, PS, BS | PA, BS | SS | BS |
| Capacity | 25.5 cu.ft. | 30 cu.ft. | 25.1 cu.ft. | 29.4 cu.ft. |
| Dispenser Ice & Water | Interior Ice Maker Only | Interior Ice Maker Only | Exterior Ice & Water w/ Measure Fill | Exterior Ice & Water w/ Measure Fill |
| Ice Maker | Yes | Yes | Yes | Yes |
| Interior Color | Platinum Colored Interior | Platinum Colored Interior | Platinum Colored Interior | Platinum Colored Interior |
| Lighting | LED | LED | LED | LED |
| Energy Star | No | No | Energy Star Qualified | Energy Star Qualified |
| Wifi | No | No | No | No |
| Dimensions/ Flush Install | Non Flush Fit System Guarantee 83 % x 41 ¼ x 27 _{11/16} | Non Flush Fit System Guarantee 83 % x 47 ¼ x 27 _{11/16} | Non Flush Fit System Guarantee 83 % x 41 ¼ x 27 _{11/16} | Non Flush Fit System Guarantee 83 % x 47 ¼ x 27 _{11/16} |
| Culinary Aids | Wood Like Pull Out Tray - One 9x13 Sheet Pan - One 9x13 Cake Pan | - Wood Like Pull Out Tray - One 9x13 Sheet Pan - One 9x13 Cake Pan | - Wood Like Pull Out Tray - One 9x13 Sheet Pan - One 9x13 Cake Pan | - Wood Like Pull Out Tray - One 9x13 Sheet Pan - One 9x13 Cake Pan |
| Other Features | - Max Cool / Max Freeze - Adjustable Shelves - Sabbath Mode - ADA Compliant* | - Max Cool / Max Freeze - Adjustable Shelves - Sabbath Mode - ADA Compliant* | - Max Cool / Max Freeze - Adjustable Shelves - Sabbath Mode | - Max Cool / Max Freeze - Adjustable Shelves - Sabbath Mode |

^{*}Only when not connected to water line





KitchenAid[®] 25.1 Cu Ft 42" Dispense Built-In Side-by-Side Refrigerator



KBSD702MPS



Platinum Colored Interior

Industry-first platinum interior compliments the quality ingredients you keep.

Under-Shelf Prep Zone

Utilize unused space in a pan ideal for storing food prep or leftovers, marinating, chilling desserts, making focaccia and more.

Sliding Storage Tray

This moisture- and stain-resistant tray is a versatile area for storing platters, organizing ingredients and keeping items easily accessible.



KitchenAid will provide up to \$300 toward the cost of professionally modifying your existing cabinet's height or width (excludes depth modifications)*



*Visit https://www.kitchenaid.com/promotions/promotions.html for complete



KitchenAid[®] 29.4 Cu Ft 48" Dispense Built-In Side-by-Side Refrigerator



KBSD708MPS



Platinum Colored Interior

Industry-first platinum interior compliments the quality ingredients you keep.

Under-Shelf Prep Zone

Utilize unused space in a pan ideal for storing food prep or leftovers, marinating, chilling desserts, making focaccia and more.

Sliding Storage Tray

This moisture- and stain-resistant tray is a versatile area for storing platters, organizing ingredients and keeping items easily accessible.



KitchenAid will provide up to \$300 toward the cost of professionally modifying your existing cabinet's height or width (excludes depth modifications)*



*Visit https://www.kitchenaid.com/promotions/promotions.html for complete



KitchenAid® 29.4 Cu Ft 48" Non-Dispense Built-In Side-by-Side Refrigerator



KBSN708MPS/SS



Platinum Colored Interior

Industry-first platinum interior compliments the quality ingredients you keep.

Under-Shelf Prep Zone

Utilize unused space in a pan ideal for storing food prep or leftovers, marinating, chilling desserts, making focaccia and more.

Sliding Storage Tray

This moisture- and stain-resistant tray is a versatile area for storing platters, organizing ingredients and keeping items easily accessible.



KitchenAid will provide up to \$300 toward the cost of professionally modifying your existing cabinet's height or width (excludes depth modifications)*



*Visit https://www.kitchenaid.com/promotions/promotions.html for complete

Preparing Your Sales Floor: Interior





What is the current color of your refrigerator's interior?



Not your common white interior, this unit brings **premium style** inside the refrigerator to complement the quality ingredients you keep.



Can you imagine how your quality ingredients will stand out within the refrigerators interior?



The platinum colored interior makes your **food visually "pop"** within your unit.





Moment of Truth: Point out the LED lighting and platinum colored interior

Preparing Your Sales Floor: Under-Shelf Prep Zone





How do you currently prep your foods in your refrigerator prior to cooking?



Utilize **unused space** with the included 9x13" baking sheet and cake pan. Ideal for storing food prep or leftovers, marinating, chilling desserts, making focaccia and more.



How many different pans or dishes do you use for ONE recipe?



Imagine using just **one pan** or dish for one recipe. Place directly into the oven, then simply put that dish right into the dishwasher.





Have your customer pull out the dishwasher safe baking sheet or cake pan.

Under-Shelf Prep Zone Includes:





36" Refrigerator Includes 1 - 9x9" pan 2 - loaf pans Replacement Part #W11475823-KIT



42" & 48" Refrigerators Include 1 - 9x13" pan 1 - 9x13" baking sheet Replacement Part #W11475821- KIT

Preparing Your Sales Floor: Sliding Storage Tray





How often do you entertain guests at your home?



This unit provides a **versatile area** for storing platters, organizing ingredients and keeping items easily accessible, perfect when entertaining.



Do premium aesthetics within your refrigerator matter to you?



The Sliding Storage Tray comes in a **wood-look finish** that is moisture- and stain-resistant, and the tray removes fully for easy cleaning.





Have your customer demonstrate how the tray smoothly glides in and out for easy access to a variety of items & easily removes for cleaning

Sliding Storage Tray







Premium Wood-Look Sliding Storage Tray

KitchenAid® Built-In Refrigerator Limited Fit System Guarantee Whirlpool



KitchenAid[®] **GUARANTEES** your new 36", 42" or 48" wide qualifying KitchenAid[®] built-in bottom freezer, french door or side-by-side refrigerator will fit your existing cabinet cut-out of a compatible model.

<u>OR</u>

KitchenAid® will provide <u>UP TO</u>

\$300 toward the cost of professionally modifying your cabinet's

FULL DETAILS AVAILABLE HERE





- Industry Insights
- KitchenAid® Side-by-Side Built-In
 Refrigeration Lineup
- Competitive Landscape



Resources

KitchenAid® Built-In SxS Competitive Head-to-Head

















| Brand | KitchenAid 36" / 42" / 48" | Dacor 42" | GE - Cafe 42"/ 48" | GE - Monogram 36" / 42" / 48" |
|-------------------|--|--|---|--|
| Мар | \$8,699 - \$12,099 | \$8,999 | \$8,480 - \$10,010 | \$10,500 - \$12,500 |
| Finish | PA, PS, BS | SS | SS | PA, SS |
| Dispenser | Non Dispense & Dispense | Dispense | Non Dispense & Dispense | Non Dispense & Dispense |
| Interior Color | Platinum Colored Interior | White Interior - SS Accents | White Interior | White Interior |
| Lighting | LED | LED Spot Lighting | LED | LED |
| Wifi | No | Yes | Yes | Yes |
| Flush Install | Non Flush Fit System Guarantee | Non Flush | Non Flush | Flush Installation |
| Culinary Aids | -Wood Like Pull Out Tray - One 9x13 Sheet Pan* - One 9x13 Cake Pan* | No | No | No |
| Other Features | - Max Cool / Max Freeze - Adjustable Shelves - Sabbath Mode - ADA Compliant** | - Precise Cooling - Self Closing Hinges - Sabbath Mode | - Auto Fill - Dispensing Unit - Adjustable Spill Proof Shelves - Interchangeable Hardware - Sabbath Mode | - Advanced TemperatureManagement- Climate Controlled Drawer- Sabbath Mode |

MAP is minimum advertised price for co-operative advertising purposes. Dealer alone determines actual retail and advertised prices. Competitive pricing and images supplied by dacor.com; cafeappliances.com; monogram.com (04/03/2022)

**Only when not connected to water line

*36" SxS BIR - Under-shelf prep zone includes 9x9 baking pan and 2 loaf pans





- Industry Insights
- KitchenAid® Built-In Refrigeration Lineup
- Competitive Landscape
- Resources



www.learnwhirlpool.com



Click Images For More Sales Tools



Sales Insider Video



How to Sell Guide

KitchenAid® Built-In Refrigeration Goals



Recall

RECALL consumer Insights around

Built-In Refrigeration

Speak

SPEAK to the Fit System Limited Guarantee and Warranty

Ask

Examine customer needs by ASKING about size, timing, and aesthetic preferences

Demonstrate

DEMONSTRATE how to show updated aesthetics including LED lighting, platinum interior, shelving and prep zones



