# Maytag<sup>®</sup> Laundry Pet Pro System

**Product Presentation** 



# Removing pet hair from clothes can be a chore...







# That's why Maytag<sup>®</sup> has unleashed the **Pet Pro System**



the purrrfect laundry pair for pet owners

available in White & Volcano Black



# Agenda





### Maytag® Pet Pro Washer

Maytag® Pet Pro Dryer

Selling the Pet Pro System

**Overcoming Objections** 



### Maytag® 4.7 Cu Ft Pet Pro Washer

### **MVW6500M**



### Pet Pro Filter

This filter is built-in to the agitator and designed to remove pet hair from the wash water

### **Pet Pro Option**

Activates the Pet Pro Filter by unleashing additional wash water and a deep rinse



# ASSESSED TOTAL COMPANY COMPA

### **Built-In Water Faucet**

Access to a cold water stream at the push of a button for a guick rinse or long soak

### **Quick Wash Cycle**

Cleans small, lightly soiled loads in 30 minutes.\* \*Based on a 3-lb load.

# WASHER SOLUTION

**Pet Pro Filter** 

+

**Pet Pro Option** 



### Pet Pro Filter

The Pet Pro Filter is **built in to the agitator** and designed to **capture pet hair** from the wash water





## How it Works



Click Image For Video Link




### How it Works



1. Hair + Water Enters Holes in Agitator

2. Filter Captures Hair

3. Clean Water Returns



Agitator Surfaces Act
As the Pump

# Washer: Pet Pro Option



### Select the Pet Pro Option to activate the Pet Pro Filter



### The Pet Pro Option adapts the cycle in 3 ways:

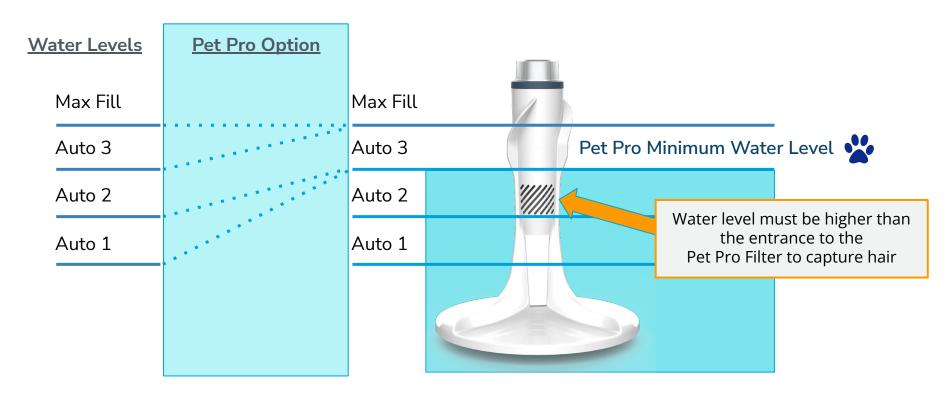






### Pet Pro Option Water Levels





### Cleaning the Pet Pro Filter



### Clean the Pet Pro Filter after each cycle







Twist the filter counter-clockwise to unlock and remove Pet Pro Filter for cleaning. Replace the filter by reversing this action



# Agenda



Maytag® Pet Pro Washer



### **Maytag® Pet Pro Dryer**

Selling the Pet Pro System

Overcoming Objections



### Maytag® 7.0 Cu Ft Pet Pro Dryer

# ME/GD6500M





### **Pet Pro Option**

Adds 45 minutes of no-heat dry time to lift pet hair from clothes and capture it in the XL lint trap

### **XL Lint Trap**

Trap and remove loads of pet hair with the XL lint trap

### Steam-Enhanced Dryer

Harness the power of steam to help prevent wrinkles and refresh clothes

### Wrinkle Prevent Option

Keeps clothes tumbling without heat for 150 minutes after the cycle is complete



# **DRYER SOLUTION**

**Pet Pro Option** 

+

**XL Lint Trap** 



# Dryer: Pet Pro Option



The Pet Pro Option adds 45 minutes of no-heat dry time to lift pet hair from clothes and capture it in the XL lint trap



Pet Hair is most easily removed once clothes are dry



Heat is off to protect clothes from over-drying







XL lint trap maximizes pet hair capture



Lint trap is cleaned before each cycle with no added steps to the laundry process



# Agenda



Maytag® Pet Pro Washer

Maytag® Pet Pro Dryer



**Selling the Pet Pro System** 

**Overcoming Objections** 

### Pet Pro System



### Pet Pro Washer









Pet Pro Option

### Pet Pro Dryer





XL Lint Trap



Pet Pro Option

### Qualify your customers for the Pet Pro System





### Do you have a dog or a cat at home?

Get them talking about their fur baby:

What breed is he/she?

What's his/her name?





### How do you tackle pet hair on your laundry?





What special tools do you use?

How much time does it take to complete?

How successful is this process for you?

### Show your customers the Pet Pro Washer








### Point out the Pet Pro Option

which modifies cycle selections to activate the Pet Pro Filter





### Open the Lid to Show off the Pet Pro Filter



your customers that the Pet Pro Option + the Pet Pro Filter remove 5x more pet hair than traditional agitator washers\*





### Remove and Replace the Pet Pro Filter

Twist counter-clockwise to remove and reverse to replace the Pet Pro Filter Demonstrate how easy it is to clean before each cycle.

### Attach the Pet Pro Dryer to the Sale







### Drive the conversation toward dryer attachment

**Aesthetic**: Where is your laundry located? Are matching aesthetics important?

**Capacity**: How much tumbling space is in your current dryer? Will it match the capacity of your new 4.7 Cu ft washer?

**Pet Hair Solution:** How big of a problem is your pet hair? Complete the Pet Pro System by attaching the Pet Pro Dryer





# Show off the Pet Pro Option

Extends dry time with 45 minutes of no-heat tumbling





# Remove the XL Lint Trap

The XL size helps with air flow and hair capture



# Agenda



Maytag® Pet Pro Washer

Maytag® Pet Pro Dryer

Selling the Pet Pro System



**Overcoming Objections** 

# Pet Pro System: Overcoming Objections

Objection	Response
There is no time remaining display on the console.	You can follow along with the status bar on the console.
The Pet Pro Option adds time to the wash cycle	The Pet Pro option adds time to the cycle due to a deeper wash fill, extended agitation time and a deep water rinse. Deep fills help activate the Pet Pro Filter and the addition of extra water and agitation time help maximize pet hair capture.  Ask: How do you typically remove hair from laundry? How long does lint rolling by hand take?
I can't wash my heavy pet bed padding.	A large pet bed, including the padding, can make many washers go off balance. Refer to the User Manual for instructions on load weight and balance.  Tell: Follow the cleaning instructions on your pet bed for best care. ASK: If your pet bed is too large to wash, is there a cover that can be removed to wash instead?
It appears that there is a build-up in the filter.	The Pet Pro Filter should be emptied between each cycle.