



# KitchenAid®




KSGB900E

30-INCH 5 BURNER GAS CONVECTION  
SLIDE-IN RANGE WITH BAKING DRAWER



Dimensions: h: 36" w: 29.875"

Colors:  Black Stainless Steel with PrintShield™ Finish

 Black  Stainless Steel  White

## START THE CONVERSATION

What recipes do you create that require even heating across multiple racks?

## TOP FEATURES



1

### EVEN-HEAT™ TECHNOLOGY

A combination of Even-Heat™ Preheat working with Even-Heat™ True Convection circulate heat throughout the oven cavity for even cooking on every level.



2

### STEAM BAKE OPTION

Offers the ability to provide additional moisture to the inside of the oven, enhancing cooking results.

3

### FIT GUARANTEE

Is our promise to flawlessly fit slide-in ranges designed for an existing cutout of 30" width, countertop depth of 24"-25", cabinet depth of 23"-24" and countertop height of 36".



## DID YOU KNOW?

Experts recommend adjusting any recipe for convection in two ways: either by lowering baking temperature by 25 degrees or shortening roasting time by 25%. EasyConvect™ Conversion takes the guesswork out of convection cooking by converting the recipe's conventional settings to convection settings for you.

## HOW TO DEMONSTRATE



### EVEN-HEAT™ TECHNOLOGY

Show your customers the bow-tie shaped convection baffle in the back of the oven cavity. Let them know that Even-Heat™ True Convection uses the unique shape of this baffle along with a convection element and fan to ensure even baking across all three racks.

## ADDITIONAL PRODUCTS TO CONSIDER

Be sure to tune into your customers' shopping priorities to bundle products across categories



ALSO AVAILABLE / STEP UP  
[KSDB900E](#)